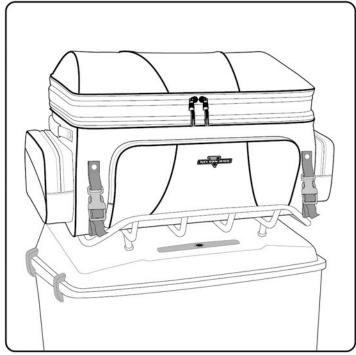
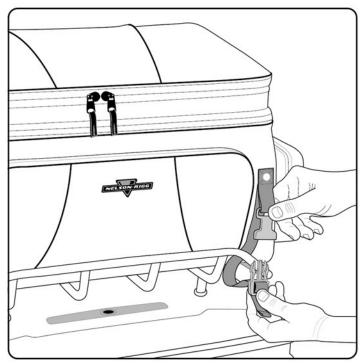
Instructions NR-300 Traveler

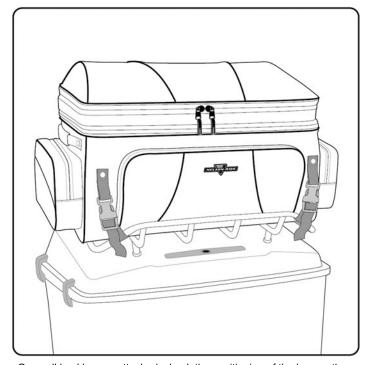
Please read instructions carefully before installation. We recommend this product be installed by a qualified and experienced motorcycle technician. If you are unsure of any of the below directions and/or your ability to correctly and securely install this product, please contact us or your local dealer for help. Below diagrams show typical installation, your motorcycle may be different so please use diagrams as a guide. Make sure your motorcycle is clean and free from dirt, road grime, etc. where the Nelson-Rigg luggage mounts.



Position bag flat on your luggage rack making sure the bag is centered and free from any moving parts and not obstructing your view while riding. Always store heavier items in the bottom of the bag for better weight distribution and balance.



Pass the strap with the male buckle around the luggage rack or post and reconnect back into the female buckle attached to the bag. Make sure the male buckle clicks into place when inserted. Follow on all 4 straps on the bag. Do not tighten.



Once all buckles are attached, check the positioning of the bag on the rack to make sure its seated correctly and centered.



Start to tighten each strap by pulling on the loose webbing until the bag is securely attached to the rack. Each strap has intentionally been left long to accommodate different mounting points on various racks. Any excess webbing can be tucked under the elastic sleeves on the straps, tied off, or cut and sealed at the ends with a lighter. Make sure the bag is secure before riding.

I the Vertices, writchever is sess.

If the Vertices, writchever is sess.

If the Vertices, writchever is sess.

If the Vertices is the Vertice is the Vertice is the Vertice in Vertice is the Vertice in Vertice in Vertice is the Vertice of Vertice in Vertice is the Vertice of Vertice in Vertice is vertice in Vertice in Vertice is vertice in Vertice in Vertice in Vertice in Vertice is vertice in Vertice i

3518-A Lake Center Dr Santa Ana, CA 92704 Tel (714)850-1811 Fax (714)850-1848 e-mail: info@nelsonrigg.com www.nelsonrigg.com

